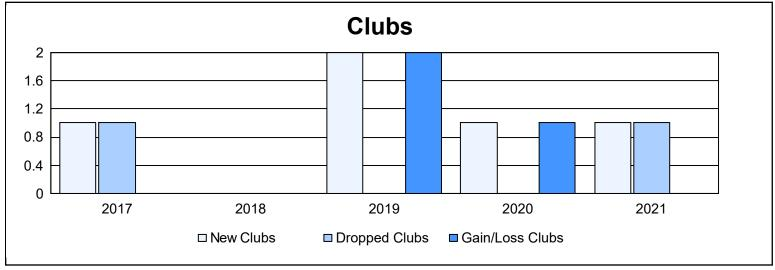
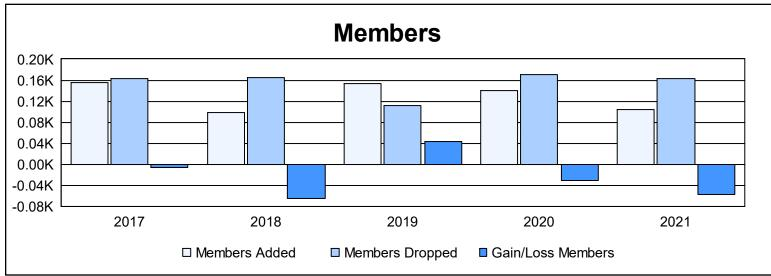
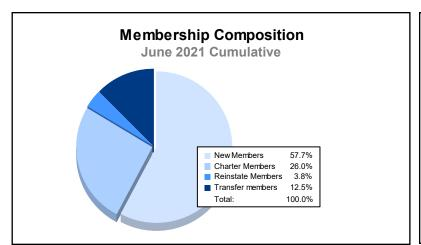
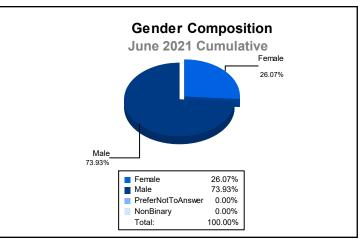
District 108TA3 As of June 2021 Cumulative

Year	New Clubs	Dropped Clubs	Gain/ Loss Clubs	New Members	Charter Members	Reinstate Members	Transfer Members	Total Member Added	Total Members Dropped	Gain/ Loss Members
2016-2017	1	1	0	111	28	1	16	156	162	-6
2017-2018	0	0	0	90	0	5	4	99	164	-65
2018-2019	2	0	2	81	54	7	12	154	111	43
2019-2020	1	0	1	76	25	30	9	140	170	-30
2020-2021	1	1	0	60	27	4	13	104	162	-58
Average	1	0	1	84	27	9	11	131	154	-23









MBR0065 Page 2 of 2 9/7/2021 2:59:09AM